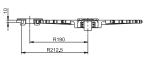
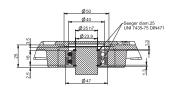
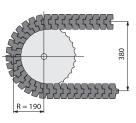
## **Corner Discs for TableTop Chains**









Corner Disc Type	Code Number	Execution	Open / Closed	Pitch Diameter Chain mm	Outside Diameter F mm	Weight kg				
For Plastic Slatband Tab Chains 879BO, 880BO, 880BO F, HFP880BOT and LBP879BO										
With 32 Teeth										
N880BO-32T_50MM_PA	10365273	drive	open	380	352	0.98				
- clamping device not include	ed (bore 50H7 mm)									
With 32 Teeth										
N880BO-32T_25MM_I_PA	10365292	carry/return	closed	380	352	0.98				

- inclusive 2x single race ball bearing 25x47x8
   contour symmetrical: no difference between carry and return corner disc
   opened by breaking out diaphragm

Without Teeth										
NT880BO_I_PA	10365259	carry/return	closed	380	335	0.98				

- inclusive 2x single race ball bearing 25x47x8.
  contour symmetrical: no difference between carry and return corner disc.
  opened by breaking out diaphragm.